

SECTOR PEER REVIEW

12 JUNE 2025

Residential Real Estate Sector Key Credit Metrics

CONTACT US

Le Viet Cuong Associate Analyst cuong.le@visrating.com

Duong Duc Hieu, CFA Director - Senior Analyst hieu.duong@visrating.com

Simon Chen, CFA Head of Ratings and Research simon.chen@visrating.com



https://visrating.com

	VHM			NLG			DXG			KDH			AGG		
(In VND Billion)	2023	2024	Q1/25	2023	2024	Q1/25	2023	2024	Q1/25	2023	2024	Q1/25	2023	2024	Q1/25
			TTM			TTM			TTM			TTM			TTM
Net Revenue	103,557	102,323	109,809	3,181	7,196	8,282	3,725	4,795	4,655	2,088	3,278	3,677	3,891	1,913	792
Interest Expense	3,053	7,589	10,164	278	230	263	537	420	437	740	745	760	119	128	129
EBITDA	48,535	50,290	55,370	1,268	2,050	2,272	1,056	1,158	1,189	1,867	1,893	1,965	626	445	156
Total Debt	56,684	81,300	87,900	6,107	6,960	7,100	5,289	6,560	7,550	6,404	7,127	7,462	1,460	1,421	1,421
Cash & Cash Equivalent	14,103	28,780	21,492	2,540	5,443	4,395	276	1,249	5,106	3,730	3,095	2,107	772	167	178
Operating Cash Flow	1,517	-22,399	-17,190	-2,343	1,225	843	-850	-1,388	-224	-1,543	-3,647	-2,433	121	-945	-1,018
EBITDA Margin	47%	49%	50%	40%	28%	27%	28%	24%	26%	89%	58%	54%	16%	23%	20%
ROA	8%	7%	7%	3%	5%	5%	1%	2%	1%	3%	3%	3%	5%	3%	1%
Debt/EBITDA	1.2x	1.6x	1.6x	4.8x	3.4x	3.1x	5.0x	5.7x	6.4x	3.4x	3.8x	3.8x	2.3x	3.2x	9.1x
Debt/Equity	31%	37%	39%	45%	48%	49%	37%	43%	44%	41%	36%	38%	51%	45%	45%
Short-term/Total Debt	32%	42%	38%	39%	43%	42%	49%	49%	56%	23%	15%	15%	53%	74%	74%
EBIT/Interest expense	15.4x	6.4x	5.2x	4.4x	8.7x	8.5x	1.8x	2.6x	2.6x	2.5x	2.5x	2.6x	5.2x	3.4x	1.1x
CFO/Debt	3%	-27%	-19%	-38%	18%	12%	-16%	-21%	-3%	-24%	-51%	-32%	8%	-66%	-70%
Cash/Short-term Debt	0.8x	0.8x	0.6x	1.1x	1.8x	1.5x	0.1x	0.4x	1.2x	2.6x	2.8x	1.9x	1.0x	0.2x	0.2x
Current ratio	1.1x	1.0x	1.1x	2.6x	2.7x	3.0x	2.3x	2.5x	2.3x	4.6x	6.9x	8.8x	1.6x	1.8x	0.9x
Quick ratio	0.9x	0.8x	0.9x	0.8x	0.9x	1.0x	1.0x	1.2x	1.3x	1.1x	1.6x	1.8x	1.2x	1.6x	0.7x

Note: TTM stands for trailing twelve months

Note: Selected peers include the five largest listed residential developers by revenue and profit in 2023-Q1/2025

Annual revenue 2023-Q1/2025

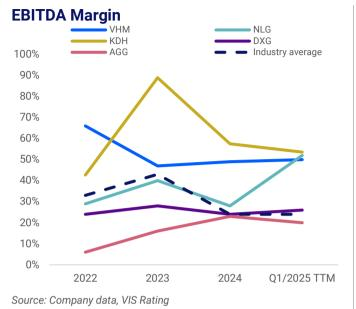


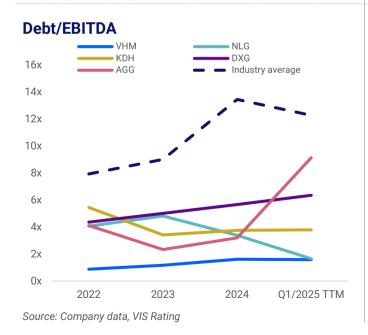
Annual EBITDA 2023-Q1/2025

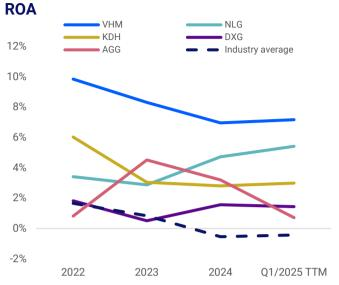


Note: The industry average is calculated based on the 30 largest listed residential developers by revenue This publication does not announce a credit rating action

Profitability and Leverage

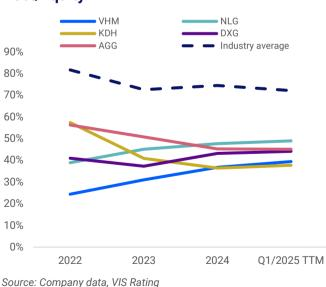


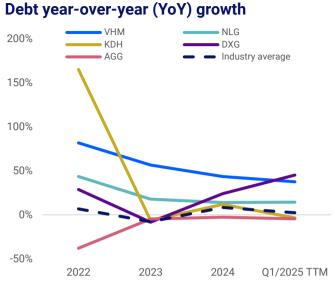




Source: Company data, VIS Rating Note: ROA = Profit after tax/Average of total assets

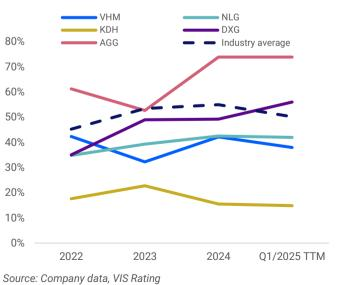






Source: Company data, VIS Rating

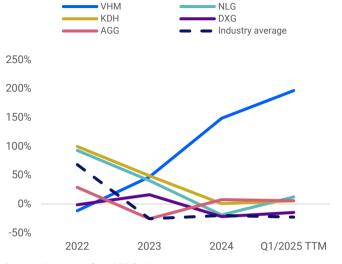
Short-term/Total Debt



Note: The industry average is calculated based on the 30 largest listed residential developers by revenue This publication does not announce a credit rating action

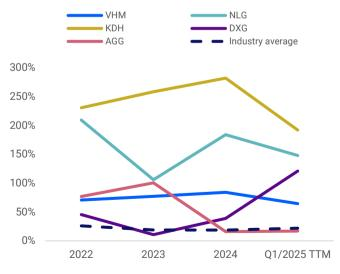
Coverage and Liquidity

Interest expense YoY growth

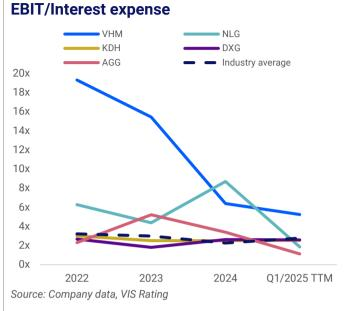


Source: Company data, VIS Rating

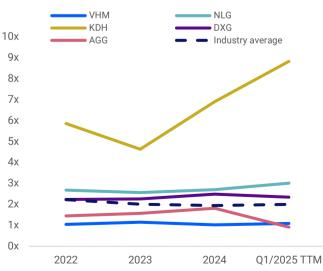
Cash/Short-term Debt



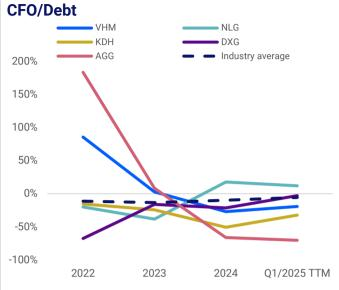
Source: Company data, VIS Rating



Current Ratio

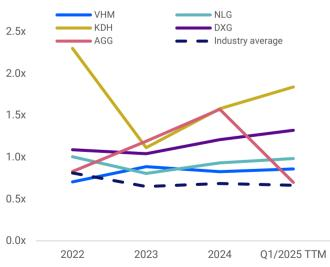


Source: Company data, VIS Rating Note: Current ratio = Current Assets/Current Liabilities



Source: Company data, VIS Rating

Quick Ratio



Source: Company data, VIS Rating Note: Quick ratio = (Current Assets - Inventories)/Current Liabilities

Note: The industry average is calculated based on the 30 largest listed residential developers by revenue This publication does not announce a credit rating action

APPENDIX

The companies included in our analysis are as follows:

	Short name	Full name
1	AGG	An Gia Real Estate Investment and Development Corporation JSC
2	API	Asia - Pacific Investment JSC
3	CCL	Cuu Long Petro Urban Development & Investment Corporation JSC
4	CEO	C.E.O Group JSC
5	CKG	Kien Giang Construction Investment Consultancy Group JSC
6	CSC	COTANA Group JSC
7	D2D	Industrial Urban Development JSC No. 2
8	DIG	Development Investment Construction JSC
9	DXG	Dat Xanh Group JSC
10	HPX	Hai Phat Investment JSC
11	HDC	Ba Ria - Vung Tau House Development JSC
12	HQC	Hoang Quan Consulting-Trading-Service Real Estate Corporation JSC
13	IDJ	IDJ Vietnam Investment JSC
14	ITC	Investment and Trading of Real Estate JSC
15	KDH	Khang Dien House Trading and Investment JSC
16	KOS	KOSY JSC
17	LDG	LDG Investment JSC
18	NBB	NBB Investment Corporation JSC
19	NLG	Nam Long Investment Corporation JSC
20	NRC	Danh Khoi Group JSC
21	NVL	No Va Land Investment Group Corporation JSC
22	NTL	Tu Liem Urban Development JSC
23	PDR	Phat Dat Real Estate Development JSC
24	QCG	Quoc Cuong Gia Lai JSC
25	SCR	Sai Gon Thuong Tin Real Estate JSC
26	SJS	Song Da Urban & Industrial Zone Investment & Development JSC
27	HDG	Ha Do Group JSC
28	TDC	Binh Duong Trade and Development JSC
29	VHM	Vinhomes JSC
30	VPI	Van Phu - Invest Investment JSC

© 2025 Vietnam Investors Service And Credit Rating Agency Joint Stock Company ("Công Ty Cổ Phần Xếp Hạng Tín Nhiệm Đầu Tư Việt Nam" in Vietnamese) ("VIS Rating"). All rights reserved.

Moody's holds a 49% ownership stake in VIS Rating. A Technical Services Agreement is in place between the two companies, under which Moody's provides certain services, including technical assistance, to VIS Rating. However, Moody's is not involved in any particular VIS Rating credit rating or research processes. This report and the opinions expressed herein represent the independent views of VIS Rating and should not be attributed to any Moody's entities, directors, officers, or employees.

DISCLAIMER

CREDIT RATINGS ISSUED BY VIS RATING ARE OUR CURRENT OPINIONS OF THE RELATIVE FUTURE CREDIT RISK OF ENTITIES, DEBT OR FINANCIAL OBLIGATIONS, DEBT SECURITIES, PREFERRED SHARES OR OTHER FINANCIAL INSTRUMENTS OR OF ISSUER OF SUCH DEBTS OR FINANCIAL OBLIGATIONS, DEBT SECURITIES, PREFERRED SHARES OR OTHER FINANCIAL INSTRUMENTS IN VIETNAM AND MATERIALS, PRODUCTS, SERVICES AND INFORMATION PUBLISHED BY VIS RATING (COLLECTIVELY, "PUBLICATIONS") MAY INCLUDE SUCH CURRENT OPINIONS. VIS RATING DEFINES CREDIT RISK AS THE RISK THAT AN ENTITY MAY NOT MEET ITS CONTRACTUAL FINANCIAL OBLIGATIONS AS THEY COME DUE AND ANY ESTIMATED FINANCIAL LOSS IN THE EVENT OF DEFAULT OR IMPAIRMENT. SEE APPLICABLE VIS RATING'S RATING SYMBOLS AND DEFINITIONS PUBLICATION FOR INFORMATION ON THE TYPES OF CONTRACTUAL FINANCIAL OBLIGATIONS ADDRESSED BY VIS RATING'S CREDIT RATINGS. APART FROM FUNDAMENTAL RISKS NEEDED TO BE ASSESSED AS REQUIRED UNDER THE VIETNAMESE LAW (INCLUDING DECREE 88/2014 DATED 26 SEPTEMBER 2014 OF THE GOVERNMENT) ON CREDIT RATING SERVICES FROM TIME TO TIME, CREDIT RATINGS DO NOT ADDRESS ANY OTHER RISK, INCLUDING BUT NOT LIMITED TO: LIQUIDITY RISK, MARKET VALUE RISK, OR PRICE VOLATILITY. CREDIT RATINGS DO NOT ADDRESS ANY OTHER RISK, INCLUDING BUT NOT LIMITED TO: LIQUIDITY RISK, MARKET VALUE RISK, OR PRICE VOLATILITY. CREDIT RATINGS DO NOT ADDRESS ANY OTHER RISK, INCLUDING BUT NOT LIMITED TO: LIQUIDITY RISK, MARKET VALUE RISK, OR PRICE VOLATILITY. CREDIT RATINGS NON-CREDIT ASSESSMENTS ("ASSESSMENTS"), AND OTHER OPINIONS INCLUDED IN VIS RATING'S CREDIT RATING'S CR

VIS RATING'S CREDIT RATINGS, ASSESSMENTS, OTHER OPINIONS, AND PUBLICATIONS ARE NOT INTENDED FOR USE BY NON-PROFESSIONAL INVESTORS AND IT WOULD BE RECKLESS AND INAPPROPRIATE FOR NON-PROFESSIONAL INVESTORS TO USE VIS RATING'S CREDIT RATINGS, ASSESSMENTS, OTHER OPINIONS OR PUBLICATIONS WHEN MAKING AN INVESTMENT DECISION. IF IN DOUBT YOU SHOULD CONTACT YOUR FINANCIAL OR OTHER PROFESSIONAL ADVISER.

ALL INFORMATION CONTAINED HEREIN (INCLUDING INFORMATION OF VIS RATING AND/OR THIRD PARTIES WHO LICENSE VIS RATING TO INCORPORATE THE INFORMATION HEREIN ("VIS RATING'S LICENSORS")) IS PROTECTED BY LAW, INCLUDING BUT NOT LIMITED TO, COPYRIGHT LAW, AND NONE OF SUCH INFORMATION MAY BE COPIED OR OTHERWISE REPRODUCED, REPACKAGED, FURTHER TRANSMITTED, TRANSFERRED, DISSEMINATED, REDISTRIBUTED OR RESOLD, OR STORED FOR SUBSEQUENT USE FOR ANY SUCH PURPOSE, IN WHOLE OR IN PART, IN ANY FORM OR MANNER OR BY ANY MEANS WHATSOEVER, BY ANY PERSON WITHOUT PRIOR WRITTEN CONSENT OF VIS RATING OR VIS RATING'S LICENSORS. VIS RATING'S CREDIT RATINGS, ASSESSMENTS, OTHER OPINIONS AND PUBLICATIONS ARE NOT INTENDED FOR USE BY ANY PERSON AS A BENCHMARK AS THAT TERM IS DEFINED FOR REGULATORY PURPOSES AND MUST NOT BE USED IN ANY WAY THAT COULD RESULT IN THEM BEING CONSIDERED A BENCHMARK.

All information contained herein is obtained by VIS Rating from sources believed by it to be accurate and reliable. Because of the possibility of human or mechanical error as well as other factors, however, all information contained herein is provided "AS IS" without warranty of any kind. VIS Rating adopts all necessary measures so that the information it uses in assigning a credit rating is of sufficient quality and from sources VIS Rating considers to be reliable including, when appropriate, independent third-party sources. However, VIS Rating is not an auditor and cannot in every instance independently verify or validate information received in the rating process or in preparing its Publications.

To the extent permitted by law, VIS Rating and its directors, officers, employees, agents, representatives, licensors and suppliers disclaim liability to any person or entity for any indirect, special, consequential, or incidental losses or damages whatsoever arising from or in connection with the information contained herein or the use of or inability to use any such information, even if VIS Rating or any of its directors, officers, employees, agents, representatives, licensors or suppliers is advised in advance of the possibility of such losses or damages, including but not limited to: (a) any loss of present or prospective profits or (b) any loss or damage arising where the relevant financial instrument is not the subject of a particular credit rating assigned by VIS Rating.

To the extent permitted by law, VIS Rating and its directors, officers, employees, agents, representatives, licensors and suppliers disclaim liability for any direct or compensatory losses or damages caused to any person or entity, including but not limited to by any negligence (but excluding fraud, willful misconduct or any other type of liability that, for the avoidance of doubt, by law cannot be excluded) on the part of, or any contingency within or beyond the control of, VIS Rating or any of its directors, officers, employees, agents, representatives, licensors or suppliers, arising from or in connection with the information contained herein or the use of or inability to use any such information.

NO WARRANTY, EXPRESS OR IMPLIED, AS TO THE ACCURACY, TIMELINESS, COMPLETENESS, MERCHANTABILITY OR FITNESS FOR ANY PARTICULAR PURPOSE OF ANY CREDIT RATING, ASSESSMENT, OTHER OPINION OR INFORMATION IS GIVEN OR MADE BY VIS RATING IN ANY FORM OR MANNER WHATSOEVER.

VIS RATING MAY MAKE MODIFICATIONS AND/OR CHANGES TO ITS PUBLICATION AT ANY TIME, FOR ANY REASON. HOWEVER, VIS RATING UNDERTAKES NO OBLIGATION (NOR DOES IT INTEND) TO PUBLICLY SUPPLEMENT, UPDATE OR REVISE ITS PUBLICATION ON A GOING-FORWARD BASIS. YOU ASSUME THE SOLE RISK OF MAKING USE OF AND/OR RELYING ON VIS RATING'S ASSESSMENTS, OTHER OPINIONS AND PUBLICATION.

VIS Rating maintains policies and procedures to address the independence of VIS Rating's credit ratings and credit rating processes. Information regarding, among others, entities holding more than 5% of the contributed charter capital of VIS Rating, any change to the shareholding ratios of entities holding more than 5% of the contributed charter capital of VIS Rating and a list of rated entities with a credit rating service charge accounting for over 5% of VIS Rating's total revenue from credit rating activities in the fiscal year prior to the time of information disclosure, are posted at https://visrating.com under the heading "Corporate Disclosure".



Empowering Better Decisions